# SOCIAL SECURITY'S SPRING 2024 SEMI-ANNUAL MEETING

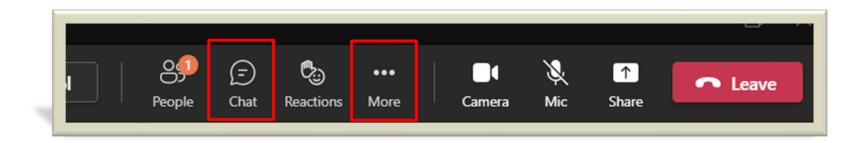
with the IRS and Wage Reporting Community

June 13, 2024



### HOUSEKEEPING

- If you have a question or comment, please use the chat window.
- If you need captions, you can find that setting in the 'More' section.



# TODAY'S TOPICS

- Welcome
- Activation Code Address Issues
- BSO Important Information
  - Registration process for BSO
  - Taxpayer First Act Implemented
- Electronic Filing Reminders
- Digital Modernization Strategy
  - W-2/W-2c Online
- New Authorization Process
- Customer Support Reminders
- Q & A
- Social Security's Marketing & Communication campaign
- Closing statement



### HAVE YOU REVIEWED YOUR EMPLOYEE'S RECORDS LATELY?

Take the time to confirm that your employee's names and SSNs match Social Security records before our busy season.

We receive our largest volume of calls during December, January, and February!

### WHAT TO DO IF THE SSN FAILS TO VERIFY

Compare the failed SSN with your employment records. If your employment records match your submission, ask your employee to check their Social Security card and inform you of any name or SSN difference. If your employment record and the employee's Social Security card match, ask the employee to check with any local Social Security Office to resolve the issue.

If the employee is unable to provide a valid SSN, you are encouraged to document your efforts to obtain the correct information.

If you are unable to contact the employee, you are encouraged to document your efforts. If you have already sent a Form W-2 with an incorrect name or SSN, then submit a Form W-2c to correct the error.

# BSO ACTIVATION CODES

• For security reasons, we mail a BSO activation code before you can access our wage reporting services.

• We use the Internal Revenue Service (IRS) employer address on file to mail activation codes via USPS.

• It can take up to 2 weeks to receive the activation code notice.

### BSO SUPPORT HOURS HAVE CHANGED

Our Business Services Online hours have changed for:

Customer Support - 1-800-772-6270

Technical Support - 1-888-772-2970

New operational hours are:

Monday - Friday

7:00am - 5:30pm Eastern Standard Time.



# **BSO REFERENCES**



- •Helpful Tips and Quick Reference Guides:
  - <u>Helpful Tips</u>
  - Here's what BSO can do for you
  - <u>Taxpayer First Act</u>
  - How to Register and Get an Activation Code
- •<u>How To Navigate BSO Access And Registration</u> (<u>New</u>)
- •WRC and Webinar Q&As and prerecorded video (New)

## ATTENTION! SELF-EMPLOYED USERS WITHOUT AN EIN

Users without an EIN cannot currently register for BSO.

**Why?** We only send the BSO activation code to the EIN address on file with the IRS.

**How to file?** If you do not have an EIN, you can either hire a 3rd party to submit W-2s electronically on your behalf or mail paper original or corrected forms to our Wilkes-Barre Direct Operation Center.

Visit <u>Paper Forms W-2 & Instructions</u> for address information.

### **USERS WITHOUT A SOCIAL SECURITY NUMBER**

ID.me currently offers credentialing services for people without a Social Security number (SSN).

### Soon, Social Security will begin accepting ID.me credentials, without an SSN, so you can access Employer Services.

Features of ID.me credential:

- Can be used if you live inside or outside the United States and don't have an SSN.
- You have an Individual Taxpayer Identification Number (ITIN) or passport that can be used as part of the identity verification process.

• Visit ID.me's Help Center for more information

### **USERS WITHOUT A SOCIAL SECURITY NUMBER**

- 1. Go to the <u>BSO Welcome Page</u> and select <u>Create an Account for Employer Services</u>.
- 2. On the <u>BSO sign-in page</u>, select "Sign in with ID.me."
- 3. You will be transferred to ID.me to create an account. Select the 'Create an ID.me account" link and follow the instructions.
- 4. On ID.me's "Verify Your Identity" screen, select "I don't live in the United States" or 'I don't have an SSN" as part of the identity proofing process. You can use an ITIN or Passport to prove your identity.
- 5. Once you create your ID.me credential, you will be returned to Social Security so you can complete your registration for BSO Employer Services.

If you already have an ID.me credential, select "Log in" from the BSO Welcome page and then "Sign in with ID.me". You will be redirected to Employer Services so you can complete your registration.

### CHANGES TO THE SOCIAL SECURITY USERNAME SIGN IN

- All username account holders will receive an email about the transition effort.
- Effective June 1, 2024, customers who successfully sign in with their username, password, and 2<sup>nd</sup> factor will be encouraged (but not required) to transition to a Login.gov account.
- Customers who choose to transition their credential will be taken to Login.gov to create a new account.
- Customers also have the option to continue without transitioning.
- **IMPORTANT:** In the near future, the Social Security Username option will be removed from Social Security's sign in page.
- **REMINDER:** You do NOT need to create a new ID.me or Login.gov credential specifically for Social Security purposes. You can use your existing ID.me or Login.gov credentials to log into Social Security services too.



### HOUSEHOLD EMPLOYERS

Do you plan to pay a housekeeper, cook, gardener, babysitter, or other household worker at least \$2,700 in 2024? This amount includes any cash you pay for your household employee's transportation, meals, and housing. If you will pay at least \$2,700 to 1 person, you have additional financial responsibilities.

- Each year, you must send a Copy A of Form W-2 to us to report the wages and taxes of your employees for the previous calendar year.
- In addition, each employee should receive a Form W-2.
- You are required to file a Form W-2 for wages paid to each employee that satisfies one of the options below.

For more information visit: https://www.ssa.gov/pubs/EN-05-10021.pdf

Filing W-2s online using Business Services online is free, fast, and secure!

### **HOW THE REGISTRATION PROCESS AFFECTS YOU!**

### **EMPLOYERS:**

Only need 1 BSO User ID.

### **APPLIES TO BOTH:**

- Will fulfill filing requirement by IRS.
- You can still file up to 10 informational returns by paper.
- You don't need to update your password every 90 days.
- If you verify names and SSNs on behalf of your own employees or clients, use our free Social Security Verification Service (SSNVS) for wage reporting purposes.
- You must use the registration process to access BSO.

### **3RD PARTY SUBMITTERS:**

Only need 1 BSO User ID to file for multiple EINs.

# **BSO WELCOME PAGE**

### START HERE FOR WAGE REPORTING SERVICES

#### www.ssa.gov/bso

#### **Business Services Online (BSO)**

The <u>Suite of Services</u> allows organizations, businesses, people, employers, attorneys, non-attorneys representing Social Security claimants, and third-parties to exchange information with Social Security securely via the Internet. You must register and create your own password to access BSO.

#### Información para el Empleador en Español

#### Employers

Social Security

For employers and businesses to:

- Report wagesView submission and report status
- Act on resubmission notices
- Verify Social Security numbers

#### <u>Log in</u>

Create account Employer information Customer support for wage reporting

For questions: employerinfo@ssa.gov

#### Appointed Representatives

For appointed representatives of people with cases pending at the hearings or appeals levels.

#### Log in

Appointed Representative Services (ARS) Representing Social Security claimants Electronics Records Express

#### **Representative Payees**

For organizational representative payees to file their Representative Payee Report electronically.

Log in Register Complete phone registration Information about being a pavee

#### **Consent Based Verification (CBSV)**

For companies that provide banking and mortgage services, process credit checks, provide background checks, satisfy licensing requirements, etc.

Log in How to enroll Complete phone registration Learn more about CBSV For questions: ssa.cbsv@ssa.gov

# HELPFUL TIPS TO CREATE A NEW ACCOUNT

- If you encounter problems using Login.gov, try ID.me to register for a new account.
- You do NOT need to create a new ID.me or Login.gov credential specifically for Social Security purposes. You can use your existing ID.me or Login.gov credentials to log into Social Security services.
- DON'T WAIT! Register today! This process may take 2 weeks if you need to request an activation code. They are delivered only by USPS.

#### Employers

#### For employers to:

- Report wages
- · View submission and report status
- Act on resubmission notices
- Verify Social Security numbers









SLOW DOWN! TAKE YOUR TIME. NAVIGATE THROUGH THE SCREENS CAREFULLY. WHEN UPLOADING IMAGES OF YOUR DRIVER'S LICENSE, BE SURE TO UPLOAD A CLEAR PICTURE OF THE FRONT AND BACK. MAKE SURE TO USE YOUR FULL LEGAL NAME.



BE PREPARED TO VERIFY YOUR IDENTITY AND ACCEPT THE TERMS OF SERVICE EVERY TIME YOU SIGN IN. START AT THE BSO WELCOME PAGE TO ENSURE YOUR PERSONAL AND BUSINESS ACCOUNTS REMAIN SEPARATE. HELPFUL TIPS TO CREATE A NEW ACCOUNT CONTINUED

### CHALLENGES TO CREATING AN ONLINE ACCOUNT

You may not be able to create an account if you:

- Recently moved.
- Recently changed your name.
- Blocked electronic access to your personal information.
- Placed a freeze on your credit report.


Social Security Online www.socialsecurity.gov	Business Services Online BSO Main Menu   BSO Information   Contact Us   Keyboard Navigation	Congratulations!
*******	Main Menu	
JOHN PUBLIC User ID Logout	Welcome, JOHN PUBLIC	Once you see the BSO Main Menu, you are set
Manage Account     View / Edit Account Info	Report Wages To Social Security Submit, download and print W-2s and W-2cs View submission status, errors and error notices for wage reports submitted by or for your company Request an extension to resubmit a wage file	to report wages or Request New Services!
Manage Services  • <u>View / Edit Services</u>		
<u>Request New Services</u> <u>View Pending Services</u> <u>Enter Activation Code(s)</u>		
Manage Employer Information		
Add/Update Employer Information     Remove Employer Information		

### **BSO MAIN MENU**

# TAXPAYER FIRST ACT

The Internal Revenue Service (IRS) issued final regulations that reduced the electronic filing threshold from 250 W-2s to10 informational returns as of January 2024.

What this means for you: If you file 10 or more informational returns (such as Forms W-2 or 1099), you must file electronically unless the IRS grants a waiver or exemption.





### **DIGITAL MODERNIZATION**

W-2 Online and the Modernized W-2 Correction Functionality

# ELECTRONIC FILING REMINDERS



•IT'S FREE TO USE BSO SERVICES!!

•There are 2 options to print W-2s in the W-2 Online application.

• Print Unsubmitted Form(s) W-2/W-3 for Review.

• Save and Print Official W-2/W-3.

•Wage File Upload does not allow a user to print.

Refer to your payroll software to print W-2's for employees.

### **MODERNIZED W-2 CORRECTION FUNCTIONALITY**

Support tax years 2020 – 2023

U.S. Regular Domestic W-2s

### W-2 ONLINE AND THE MODERNIZED W-2 CORRECTION FUNCTIONALITY

A Limited Number of W-2 Online Pilot Participants.

Users have access to submit an initial W-2 and W-2 correction.



# W-2 ONLINE PILOT

### Simplified navigation.

Modernized, easy-to-read screens.

Box 12 code descriptions.

Plain language instructions.

Additional self-help functionality.

Import and prefill data. (after first submission)

#### Reporting Wages to Social Security Forms W-2/W-3 Online Forms W-2c/W-3c Online Upload Formatted Wage File AccuWage Online Warning The wage report containing the Forms(s) W-2 you wish to correct must be in COMPLETE status before you can use W-2c/W-3c Online to submit a Form W-2c colline to submit a Form W-2c Pilot Program Participants - Forms W-2c/W-3c Online Thank you for participating in the pilot program for using redesigned Forms W-2c/W-3c Online. See any conditions that are not supported by this application. Create/Resume Forms W-2c/W-3c Online Create (fill in the form), save, print and submit Forms W-2c and W-3c with up to 25 forms W-2c per W-3c. There is no limit on the number of Forms W-3c an employed Up to 50 Forms W-3c can be saved at a time to be resumed/submitted at a later date. Each Form W-3c can have up to 25 Forms W-2c associated with it. A pre-submission PDF is provided to print the Forms W-2c for distribution to the employees and for the employer review. Read the list of restrictions to determine whether you can use Forms W-2c/W-3c Online. Save (or Print) Submitted W-2c Report(s)/PDF to Your Computer A printable final PDF version of a wage report created and submitted using Forms W-2c/W-3c Online can be saved to your computer. The final PDF(s) are available for down

### ACCESSING THE MODERNIZED W2C FUNCTIONALITY

	al Security		
WR Home	Forms W-2/W-3 Online	Corrections W-2c/W-3c	Help
Corrections	W-2c/W-3c	<b></b>	
Welcome	to Corrections W-2c/\	N-3c	
This applicati	on allows you to:		
	d submit to SSA up to 25 W-20		
	or save a PDF copy of W-2c Fc		n
	inal PDF of Submitted reports	previously started in this applicatio from the last 30 days.	n.
Diance review	the guidance for <u>additional re</u>	estrictions and instructions	

### MODERNIZED W-2C FUNCTIONALITY:

### LANDING PAGE

EWR Home Forms W-2/W-3 Online Corrections W-2c/W-3c Help

#### Corrections W-2c/W-3c

#### Welcome to Corrections W-2c/W-3c

This application allows you to:

- · Create and submit to SSA up to 25 W-2c Forms per W-3c Report.
- · Print and/or save a PDF copy of W-2c Form(s) for your employees.
- · Continue existing Unsubmitted Reports previously started in this application.
- · View the final PDF of Submitted reports from the last 30 days.

Please review the guidance for additional restrictions and instructions.

#### Create a New Correction

#### **Unsubmitted Correction Reports**

You can have up to 100 unsubmitted reports at any time. Unsubmitted reports are available for 120 days from last save date.

Employer Name	EIN	Tax Year	W-2c Count	Saved (ET)	Actions
		2023	1	01/09/2024 11:12 AM	Resume Delete
		2023	0	12/07/2023 11:58 AM	Resume Delete
h		2023	0	12/07/2023 11:54 AM	Resume Delete

#### Submitted Correction Reports

The final PDF(s) are available for download for only 30 days from the date of submission.

Employer Name	EIN	Tax Year	W-2c Count	WFID	Submitted (ET)	Actions
No information found.						

TOP

EWR Home Forms W-2/W-3 Online Corrections W-2c/W-3c Help

#### Corrections W-2c/W-3c

1 The wage report containing the Form(s) W-2 you wish to correct must be in COMPLETE status before you can use W-2c/W-3c Online to submit a Form W-2c correction.

#### For whom are you filing?

\* Indicates required information

#### My Company

File for the company associated with your account and pre-populate some of your filing.

Employer Name

Employer Identification Number (EIN)

File for My Company

#### Previously Filed Employer

Pre-populate some of your filing by selecting an employer you previously filed for.

#### Employer Name 😯

---

~

Employer Identification Number (EIN) Not Answered

#### New Employer

Create a new filing for a new employer.

File for a New Employer

### FOR WHOM ARE YOU FILING? PAGE

Exit Without Saving

#### Wage Report Setup

() Review your selection. You will not be able to change these details in this wage report later.

#### **Employer Name**

#### **Employer Identification Number (EIN)**



#### Establishment Number



#### Tax Year 3 I want to file for a different tax year.

2023 🗸

#### Kind of Payer

For more information on these selections, refer to C IRS guidelines for your specific situation.

941 (Regular)

Household Employer

943 (Agriculture)

944 (Regular)

CT-1 (Railroad)

Medicare Government Employer (for Government Employers Only)

O Military

Save & Continue Exit Without Saving

# WAGE REPORT SETUP

### Enter Employer Information \* Indicates required information

#### Employer Address

* Country		
United States or U.S. Territory	~	
* Street Address	Apartment, Suite, Building, Etc.	
* City/Town		
* State/Territory		
MD - Maryland		~
*ZIP Code		

### **EMPLOYER INFORMATION PAGE**

Contact Details
Contact Person for this Submission
Name
First Last
* Email Address
Phone Number
O U.S. O International
10-digit Number Ext.
Fax Number
Contact Person for this Employer
Same as Contact Person for this Submission
Name
First Last
* Email Address
Email Address
Phone Number
U.S.      International
10-digit Number Ext.
Fax Number

### EMPLOYER INFORMATION PAGE

### EMPLOYER INFORMATION PAGE

#### Kind of Employer

Federal Government

Tax Exempt Employer (501c Non-Govt)

State and Local Governmental Employer (State/Local Non-501c)

State and Local Tax Exempt Employer (State/Local 501c)

None Apply

Save & Continue

Save Exit Wage Report

Social Security			ļ	Adelaide Cean Sign Out
WR Home Forms W-2/W-	3 Online	orrections W-2c/W-3c Help		
Corrections W-2c/W-3c				
Wage Report Employer Information	<b>Tax Year</b> 2023	Employer Name PAYROLL ACCOUNTING SYSTEMS	Additional R	Report Info
W-2c List				
Preview W-3c	W-2c List		Kind of P 941 (Regu	-
SSN Masking	You can add u	p to 25 W-2c Forms per wage report.	941 (Regu	iidi)
Review Unsubmitted Forms	Name		SSN	Edit
Sign and Submit	No W-2c Forr Add New V		_	
Simplified Navigation	Save & Contine			

### MODERNIZED W-2C FUNCTIONALITY: W-2C LIST PAGE

#### Enter W-2c Information

To submit a correction, you must fix at least one of the following: Employee's SSN, Employee's Name, or a money amount (Boxes 1-13). For guidance on completing W-2c Forms, refer to C General Instructions for Forms W-2c and W-3c.

\* Indicates required information

\* Do you want to fix employee's Social Security Number (SSN) on the original W-2?



\* Do you want to fix employee's name on the original W-2?



#### \* Do you need to fix Boxes 1-13 on this W-2?



\* Do you want to fix Box 14 or 15-20 (State & Local) on this W-2?

You do not need to submit a W-2c to IRS if the only corrections are to boxes 14-20.



Save & Return to List Save & Add Another W-2c

Delete this W-2c & Return to List

## **W-2C INFORMATION PAGE**

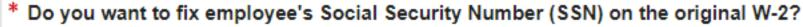
### W-2C INFORMATION PAGE: FIX EMPLOYEES SSN



O Yes ○ No

\* Previously reported Social Security Number (SSN) 📀

#### \* Correct Social Security Number (SSN)





Employee's Social Security Number (SSN)

# W-2C INFORMATION PAGE: FIX EMPLOYEES NAME

* Do you want to fix employee's name on the original W-2?          Image: Yes       No         Previously reported Employee's Name	* Do you want to fix employee's nam
* First M.I. * Last Suffix	Employee's Name
	*First M.I. *L
Employee's Correct Name	
*First M.I. *Last Suffix	Employee's Address 3 * Country
Employee's Address 😧	United States or U.S. Territory
* Country	
United States or U.S. Territory	* Street Address Ap
* Street Address Apartment, Suite, Building, Etc.	
	* City/Town * St
* City/Town * State/Territory	
V	
*ZIP Code	* ZIP Code

* Do you want to fix employee	e's name on the original W-2?	
Employee's Name * First M.I.	Last Suffix	
Employee's Address 😯	<b>v</b>	
*Country		
United States or U.S. Territory	· ~	
* Street Address	Apartment, Suite, Building, Etc.	
* City/Town	* State/Territory	
		~
*ZIP Code		

# W-2C INFORMATION PAGE: BOXES 1-13

# \* Do you need to fix Boxes 1-13 on this W-2? O No

🔘 Yes

f Enter only values to be fixed. You do not need to enter any values that were correct on previously filed W-2.

#### Boxes 1 - 13 Previous Value Correct Value Actions Field Box 1 - Wages, Tips, Other Compensation Fix Box 2 - Federal Income Tax Withheld Fix Fix Box 3 - Social Security Wages Box 4 - Social Security Tax Withheld Fix Fix Box 5 - Medicare Wages and Tips Box 6 - Medicare Tax Withheld Fix Box 7 - Social Security Tips Fix Fix Box 8 - Allocated Tips Box 10 - Dependent Care Benefits Fix Box 11 - Nonqualified Plans (Section 457 distributions or contributions) Fix Fix Box 11 - Nonqualified Plans (Not section 457 distributions or contributions) Box 12 - Code (1) & Amount (1) Fix Box 12 - Code (2) & Amount (2) Fix Fix Box 12 - Code (3) & Amount (3) Box 12 - Code (4) & Amount (4) Fix Fix Box 13 - Statutory Employee Box 13 - Retirement Plan Fix Box 13 - Third-party Sick Pay Fix

* Do you n	eed to fix Boxes 1-13 (	ix Box 1 - Wages, Tips, Other Compensation		
1 Ente	r only values to be fixe	45,000.00	ously filed W-2.	
Boxes 1 Actions	- 13 Field	orrect Value	evious Value	Correct Value
Fix		55,000.00		correct value
Fix	Box 2 - Federal Incom			
Fix	Box 3 - Social Security	Update & Save Changes Cancel		
[ Fix ]	Box 4 - Social Security			
Fix	Box 5 - Medicare Wages a	nd Tips		
Fix	Box 6 - Medicare Tax With	held		
Fix	Box 7 - Social Security Tip	5		
Fix	Box 8 - Allocated Tips			
Fix	Box 10 - Dependent Care	Benefits		
Fix	Box 11 - Nonqualified Plan	ns (Section 457 distributions or contributions)		
( read	Poy 11 Nongualified Play	os (Not section 457 distributions or contributions)		

#### Do you need to fix Boxes 1-13 on this W-2?

● Yes ○ No

#### **1** Enter only values to be fixed. You do not need to enter any values that were correct on previously filed W-2.

#### Boxes 1 - 13

Actions	Field	Previous Value	Correct Value
Fix Clear	Box 1 - Wages, Tips, Other Compensation	\$45,000.00	\$55,000.00
Fix	Box 2 - Federal Income Tax Withheld		
Fix	Box 3 - Social Security Wages		
Fix	Box 4 - Social Security Tax Withheld		
Fix	Box 5 - Medicare Wages and Tips		
Fix	Box 6 - Medicare Tax Withheld		
Fix	Box 7 - Social Security Tips		
Fix	Box 8 - Allocated Tips		
Fix	Box 10 - Dependent Care Benefits		
Fix	Box 11 - Nonqualified Plans (Section 457 distributions or contributions)		
Fix	Box 11 - Nonqualified Plans (Not section 457 distributions or contributions)		
Fix	Box 12 - Code (1) & Amount (1)		

#### Do you want to fix Box 14 or 15-20 (State & Local) on this W-2?

You do not need to submit a W-2c to IRS if the only corrections are to boxes 14-20.



\*

#### Optional Box 14

Actions	Field	Previous Value	Correct Value
Fix	Box 14 - Description (1) & Amount (1)		
Fix	Box 14 - Description (2) & Amount (2)		
Fix	Box 14 - Description (3) & Amount (3)		

#### Optional Boxes 15 - 20 (State & Local)

#### State & Local (1)

Actions	Field	Previous Value	Correct Value
Fix	Box 15 - State & Employer State ID (1)		
Fix	Box 16 - State Wages, Tips, etc. (1)		
Fix	Box 17 - State Income Tax (1)		
Fix	Box 18 - Local Wages, Tips, etc. (1)		
Fix	Box 19 - Local Income Tax (1)		
Fix	Box 20 - Locality Name (1)		
Add Anoth	er State & Local Details		
ave & Retur	n to List Save & Add Another W-2c Delete this	W-2c & Return to List	

## CONFIRMATION NEEDED ALERT

#### Confirmation Needed

#### Social Security Tax Rate Alert:

Social Security tax withheld (Box 4) mismatches the calculated tax withheld. Social Security tax rate for 2023 is 6.2%. Social Security Tax Withheld (Box 4) should be \$0.00. Your entered Social Security Tax Withheld is \$77.00.

#### \* How do you want to proceed?

- I will update the data.
- Data entered is correct.

#### You Entered

Field	Previous Value	Correct Value
Box 3 - Social Security Wages		
Box 4 - Social Security Wages Withheld	\$55.00	\$77.00
Box 7 - Social Security Tips		
Save Cancel		

#### W-2c List

You can add up to 25 W-2c Forms per wage report.

		Q
Name Name	SSN	Edit
		Edit
		Edit
		Edit
Total W-2c Form(s): 3		
Add New W-2c Preview Delete		
Save & Continue Previous Exit Wage Report		

# W-2C LIST

#### Viewing 2 of 3 W-2c Form(s)

4444	For Official Use Only OMB No. 1545-0008		Safe, accurate, FAST! Use	®€≁fil	Visit the IRS www.irs.gov			
	name, address, and ZIP co	de		c Tax year/Form corrected d Employee's correct SSN 2023 / W-2				
123 M	AIN STREET MORE, MD 21216		e Corrected SSN		this box and complete box )	xes f and/or		
			Complete boxes	f and/or g only if incom	rect on form previously fil	ed:		
			f Employee's pre	eviously reported SSI JOHN DOE	N			
b Employer ide	entification number (EIN)		g Employee's pr	eviously reported nar	me			
			h Employee's fin	st name and initial	Last name	Suff.		
corrections inv		re being corrected. (Exception: for neral Instructions for Forms W-2 and W-3 c, boxes 5 and 6).	, i	dress and ZIP code				
Previo	ously reported	Correct information	Previou	sly reported	Correct info	rmation		
1 Wages, tips, o	other compensation	1 Wages, tips, other compensation	2 Federal income	tax withheld	2 Federal income tax withheld			
3 Social securit	y wages	3 Social security wages	4 Social security	tax withheld	4 Social security tax withheld			
5 Medicare wag	ges and tips	5 Medicare wages and tips	6 Medicare tax w	ithheld	6 Medicare tax withhe	əld		
7 Social securit	y tips	7 Social security tips	8 Allocated tips		8 Allocated tips			

# PREVIEW W-3C

Preview W-3c \* Indicates required information

Ensure that the information on your W-2c Form(s) for this employer  $\bigcirc$  reconciles with the total of Forms 941, 943, 944, or Schedule H that you filed with the Internal Revenue Service. To edit this data, please Return to W-2c List and select the W-2c you need to edit.

#### Third-party Sick Pay

Fix       Income tax withheld by third-party sick pay payer         State and Local Wages         Actions       Field       Previous Value       Correct Value         Fix       State Wages, Tips, etc.       Image: Correct Value       Image: Correct Value         Fix       State Income Tax       Image: Correct Value       Image: Correct Value         Fix       Local Wages Tips, etc.       Image: Correct Value         Fix       Local Wages Tips, etc.       Image: Correct Value         Fix       Local Wages Tips, etc.       Image: Correct Value         Fix       Local Income Tax       Image: Correct Value         Fix       Local Income Tax       Image: Correct Value	Actions	Field	Previous Value	Correct Value
ActionsFieldPrevious ValueCorrect ValueFixState Wages, Tips, etc.Image: State Income TaxImage: State Income TaxFixLocal Wages Tips, etc.Image: State Income TaxImage: State Income Tax	Fix			
ActionsFieldPrevious ValueCorrect ValueFixState Wages, Tips, etc.Image: State Income TaxImage: State Income TaxFixLocal Wages Tips, etc.Image: State Income TaxImage: State Income Tax				
Fix       State Wages, Tips, etc.         Fix       State Income Tax         Fix       Local Wages Tips, etc.	State and	Local Wages		
Fix       State Wages, Tips, etc.         Fix       State Income Tax         Fix       Local Wages Tips, etc.	A . 4 <sup>1</sup>	E-14 D-		<b>O</b> a mus at 1/a has
Fix     State Income Tax       Fix     Local Wages Tips, etc.	Actions	Field	evious Value	Correct Value
Fix     Local Wages Tips, etc.	Fix	State Wages, Tips, etc.		
	Fix	State Income Tax		
Fix     Local Income Tax	Fix	Local Wages Tips, etc.		
	Fix	Local Income Tax		
	Preview V	V-3c		
Preview W-3c				
Preview W-3c				
Preview W-3c				

55555	a Tax year/Form co 2023 / V		For Official OMB No. 15							
b Employer's name, address, and ZIP code JJ COMPANY 123 MAIN STREET BALTIMORE, MD 21216 d Total number of Forms W-2c e Employer identification nu		c Kind of I 941/941-S CT-1	S Military 943 944/944-SS None ap			al. State/local	jovt.	Third-party sick pay		
d Total number of f	Forms W-2c	e Employer identification num	nber (EIN)	f Estab	lishment	number		g Employer's state ID number		
Complete boxes h incorrect on last f	n, i, or j only if orm filed.	h Employer's originally repo	orted EIN	i Incorr	ect estat	blishment num	ber	j Employer's in	ncorrect sta	te ID number
Total of amounts as shown on encl	previously reported osed Forms W-2c.	Total of corrected amounts on enclosed Forms W-2c.	as shown	Total of as show	amount n on en	s previously r closed Forms	eported W-2c.	Total of correct on enclosed F	cted amour orms W-2c	nts as shown
1 Wages, tips, othe	er compensation	1 Wages, tips, other compen-	sation	2 Feder	al incom	e tax withheld		2 Federal inco	ome tax wit	hheld
3 Social security wa	ages	3 Social security wages		4 Socia	I security	tax withheld	\$55.00	4 Social secu	rity tax with	held \$77.00
5 Medicare wages	and tips	5 Medicare wages and tips		6 Medic	care tax v	vithheld		6 Medicare ta	x withheld	
7 Social security tip	os	7 Social security tips		8 Alloca	ated tips			8 Allocated tip	ps	
9		9		10 Dep	endent ca	are benefits		10 Dependen	t care bene	fits
11 Nonqualified pla	ins	11 Nonqualified plans		12a De	ferred co	mpensation		12a Deferred	compensat	ion

#### SSN Masking

To reduce the risk of identity theft, you may choose to mask the Social Security Numbers (SSNs) on the PDFs you give to your employees.

Once the forms are submitted to SSA, you may not change your selection.

#### \* Masking options

SSNs will be fully displayed (Format: 123-45-6789)

Save

) SSNs will be masked (Format: \*\*\*-\*\*-6789)

Save & Continue

Previous

Exit Wage Report

# SSN MASKING PAGE

### **REVIEW UNSUBMITTED FORMS**

**Review Unsubmitted Forms** 

1 Per your selection, SSNs will be masked in the generated Forms.

#### Generate PDF for Review

Once you review the Forms, give copies to your employees and ask them to review the information before you submit the final Forms to SSA.

#### Need to make changes?

- To change your SSN masking selection, go to SSN Masking.
- To change any W-2c information, go to W-2c List.

Save & Continue Previous Exit Wage Report

55555	a Tax year/Form c 2023 / V								
JJ CO 123	e, address, and ZIP cod OMPANY MAIN STREET TIMORE, MD 21216	e	c Kind of 1 941/941-S CT-1	Payer (Check one S Military 943	944/944-SS			ovt.	Third-party sick pay
d Total number of	Forms W-2c 3	e Employer identification nur	nber (EIN)	f Establishment	number		g Employer's s	state ID nu	mber
Complete boxes I incorrect on last	h, i, or j only if form filed.	h Employer's originally rep	orted EIN	i Incorrect esta	blishment num	ber	j Employer's in	correct sta	te ID number
Total of amounts as shown on encl	previously reported losed Forms W-2c.	Total of corrected amounts on enclosed Forms W-2c.	s as shown	Total of amoun as shown on er	ts previously r inclosed Forms	eported W-2c.	Total of correct on enclosed Fo		
1 Wages, tips, othe	er compensation	1 Wages, tips, other compen	isation	2 Federal incon	ne tax withheld		2 Federal inco	me tax wit	hheid
3 Social security w	ages	3 Social security wages		4 Social securit	y tax withheld		4 Social secur	ity tax with	held
5 Medicare wages	and tips	5 Medicare wages and tips		6 Medicare tax	withheld		6 Medicare tax	withheld	
7 Social security tip	ps	7 Social security tips		8 Allocated tips			8 Allocated tip	s	
9		9		10 Dependent of	care benefits		10 Dependent	care bene	efits
11 Nonqualified pla	ans	11 Nonqualified plans		12a Deferred co	ompensation		12a Deferred	compensa	tion

# SIGN AND SUBMIT

Sign and Submit \* Indicates required information

Under penalty of perjury, I, John Public , declare that I have examined this wage report and, to the best of my knowledge and belief, they are entered accurately based on the information available to me.

Note: You are only attesting to the accuracy of the information in this wage report.

\*I affirm that the above statement is true.

Submit this Wage Report

Previous Exit Wage Report

#### Corrections W-2c/W-3c

#### Your wage report was submitted successfully.

We will notify you if further action is required. You can use the information below to view your status at any time by visiting Submission Status. Submission status information is available for 4 years after it was submitted.

#### Print this page as receipt and proof of filing date.

Wage File Identifier (WFID): Submitted: 02/08/2024 09:45:18 AM ET

Business Services Online: www.ssa.gov/employer

You will need this WFID to reference this submission in all communications with SSA and to check the submission status on the Electronic Wage Reporting (EWR) homepage in Business Services Online. Keep a printout of this page for at least 4 years as proof of your filing date.

Do not mail SSA any paper Forms W-2c or W-3c.

#### Confirmation of Submission

Use the button below to generate the PDF of your submitted report. You can use the PDF to print and distribute the Forms W-2c to your employees. The PDF file will be available until March 9, 2024 (30 days).

Generate PDF Print or Save WFID and Receipt

Receipt and Instructions		
Status RECEIVED	<b>Tax Year</b> 2023	<b>Received</b> 1 W-2c Form
Employer Information		
Employer Name	Employer Identification Number (EIN)	
<b>Kind of Payer</b> 941 (Regular)		
Corrected Wage Information		
Total Wages \$	Social Security Wages \$	Medicare Wages and Tips \$
Federal Income Tax Withheld \$	Social Security Tax Withheld \$	Medicare Tax Withheld \$
If you need to		
<b>Check your wage report status</b> Check the status of your submission through	View Submission Status.	
Update your address or phone number Correct your IRS records by using the IRS 941	1 Form. Contact the IRS for more information.	
Make a Correction to this Wage Report First, ensure the status of the report is COMP	LETE. Then submit a W-2c.	
Return to Corrections W-2c/W-3c Online	Start a New Report Return to EWR Home	2



### UPDATE ON NEW AUTHORIZATION PROCESS

# FEATURES OF THE NEW PROCESS:

Registration is simplified. We will mail a single BSO registration code to the employer for the employer officer's registration.

The employer officer can designate others to have access to various BSO services or remove access.

Users will consent to the role assigned to them.

# WHAT DOES THIS MEAN FOR YOU?

We will be replacing the current registration and authorization process for BSO Wage Reporting. The new process will allow you to fully manage access for your users.

Each employer will designate a Responsible Entity Officer (REO) who has authority to act on behalf of the employer. This person will be responsible for delegating roles within your organization and will be able to provide authorization to third-party users.

## July 2023



We completed an initial study of the new authorization process with a small number of employers and organizations. We piloted the new process to a small number of employers and organizations that volunteered to test our application and provide feedback.

# HISTORICAL DETAILS

# STATUS



Social Security will continue to evaluate our implementation plans for the new authorization process.



Social Security will continue to work with the wage reporting community regarding the REO role.



The new authorization process will **NOT** be implemented for Employer Services for the January 2025 reporting period.

# **CUSTOMER OUTREACH & SUPPORT**

- Employer Website
  - <u>www.ssa.gov/employer</u>
- •For registration issues relating to Social Security online accounts
- 1-800-772-1213
- Help for employers with wage reporting questions or problems
  - 1-800-772-6270 or
  - <u>employerinfo@ssa.gov</u>
- BSO Technical Help
  - 1-888-772-2970
  - <u>bso.support@ssa.gov</u>

- BSO homepage
   www.ssa.gov/bso
- Customer Support for Wage Reporting
   <u>www.ssa.gov/employer/empcontacts.htm</u>
- Employer Services Liaison Officers (ESLO)
  - <u>www.ssa.gov/employer/wage reporting special</u> <u>ists.htm</u>
- •For questions outside of wage reporting and BSO
  - 1-800-772-1213

There are 10 Social Security regions for the country.

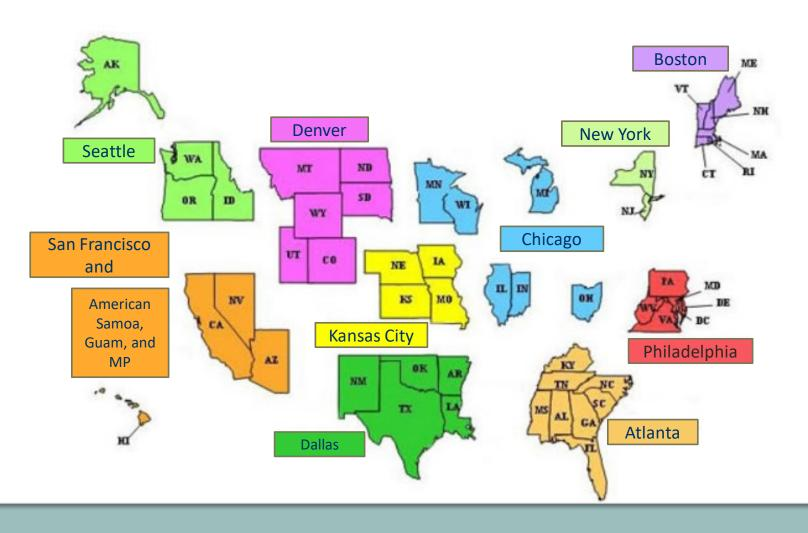
Each region has an Employer Services Liaison Officer (ESLO).

#### Regions:

Atlanta - Boston - Chicago - Dallas - Denver

Kansas City - New York - Philadelphia - San Francisco - Seattle

Ask a Wage Reporting Expert (ssa.gov)



### Prior Wage Reporting Meeting information <u>Wage Reporting Information - Prior Issues (ssa.gov)</u>

# PRIOR MEETING INFORMATION AND RESPONSES TO QUESTIONS

# SOCIAL SECURITY MARKETING/COMMUNICATION CAMPAIGN





### **Email Blasts**

### **Future Webinar Plans**

**Electronic Filing** 

## Questions?





# THANK YOU FOR Joining US Today

This information is current at the time of the presentation, but Social Security policy is subject to change. Please visit <u>SSA.gov/BSO</u> for up-to-date information on our programs.

